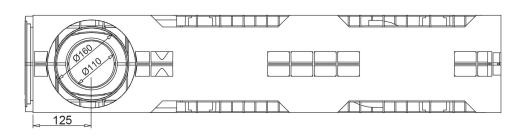


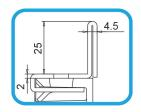


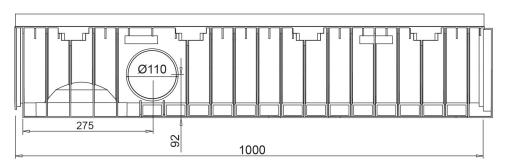


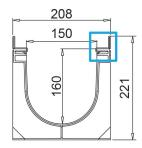
Rev. 00

## HD-PE Channel WING 150/160









Watertight: to ensure the watertight of the channels, it is advisable to use a bituminous sealing adhesive. As a complete and long lasting guarantee of the absence of leakages through the joints of the channels, it is possible to heat-weld the joints.

## Dimensions and features

N.B. Dimensions and weights are subjected to the normal tolerances of the manufacturing

Length (mm)1000External width (mm)208External high (mm)221Internal width (mm)150Internal height (mm)160

Outlets 2xØ110 (lateral), 1xØ110/160 (bottom)

## Compatible Gratings

Mesh 33x11Galvanized Steel / Stainless SteelLoad class C250Mesh 33x33Galvanized Steel / Stainless SteelLoad class C250

Slot 20 mm Ductile Iron Load class C250 - D400 - E600 - F900

MeshDuctile IronLoad class D400Solid top coverDuctile IronLoad class E600

Longitudinal slot "T"/"L" Galvanized Steel / Stainless Steel Variable

Air System Ductile Iron Load class E600